

Open Access since 2010

# Electronic Journa the Faculty of Civi Engineering Osijel GFOS

Journal information

EDITION

Emerging Sources
Citation Index (ESCI)

CATEGORY

ENGINEERING, CIVIL - ESCI

LANGUAGES REGION 1ST ELECTRONIC JCR YEAR

English CROATIA 2020

**Publisher information** 

**GRADEVINSKI** 

PUBLISHER ADDRESS PUBLICATION FREQUENCY

SVEUCILISTE DRINSKA 16A, 2 issues/year

JOSIPA JURJA OSIJEK 31000, STROSSMAYERA CROATIA & OSIJEKU,

ELECTRON J FAC CIV E

ISO ABBREVIATION

JCR ABBREVIATION

ISSN

EISSN

1847-8948

1847-8948

Electron. J. Fac. Civ. Eng. Osijek-e-GFOS

## Journal's performance

# Journal Citation Indicator (JCI)

#### 0.10

The Journal Citation Indicator (JCI) is the average Category Normalized Citation Impact (CNCI) of citable items (articles & reviews) published by a journal over a recent three year period. The average JCI in a category is 1. Journals with a JCI of 1.5 have 50% more citation impact than the average in that category. It may be used alongside other metrics to

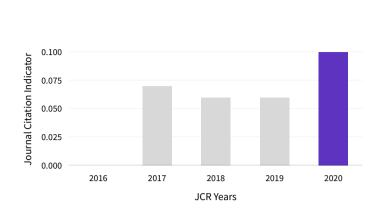
#### **Total Citations**

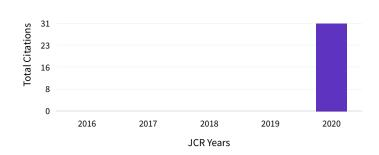
#### Export

#### 31

Export

The total number of times that a journal has been cited by all journals included in the database in the JCR year. Citations to journals listed in JCR are compiled annually from the JCR years combined database, regardless of which JCR edition lists the journal.





<u>View all years</u>

#### Open Access (OA)

**≜** Export

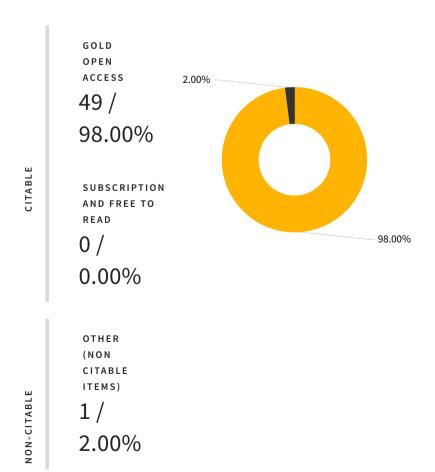
The data included in this tile summarizes the items published in the journal in the JCR data year and in the previous two years. For example, in the 2020 JCR data, released in June 2021, the Open Access (OA) data show the publication model (Gold OA or subscription) of materials published in 2018, 2019 and 2020, and citations in 2020 to these items. This three-year set of published items is used to provide descriptive analysis of the content and community of the journal. Learn more

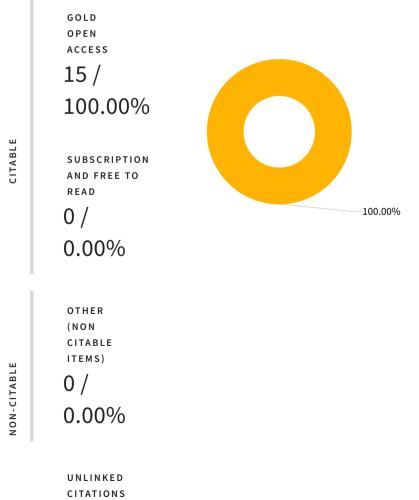
#### **Items**

total citable % of citable 0a 49 100.00%

#### Citations\*

total citable % of citable oa 100.00%





0 /

0.00%

#### Rank by Journal Citation Indicator (JCI)

Journals within a category are sorted in descending order by Journal Citation Indicator (JCI) resulting in the Category Ranking below. A separate rank is shown for each category in which the journal is listed in JCR. Data for the most recent year is presented at the top of the list, with other years shown in reverse chronological order. <u>Learn more</u>

CATEGORY

#### ENGINEERING, CIVIL

#### 161/171

| JCR YEAR JCI RANK JCI QUARTILE JCI PERCEN | TILE |
|---|------|

| 2020 | 161/1 | 71 Q4 | 6.14 |  |
|------|-------|-------|------|--|
| 2019 | n/a   | n/a   | n/a  |  |
| 2018 | n/a   | n/a   | n/a  |  |
| 2017 | n/a   | n/a   | n/a  |  |

### **Content metrics**

#### Source data

This tile shows the breakdown of document types published by the journal. Citable Items are Articles and Reviews. For the purposes of calculating JIF, a JCR year considers the publications of that journal in the two prior years. <u>Learn more</u>

#### 13 total citable items

|                                   | ARTICLES | REVIEWS | COMBINED(C) | OTHER<br>DOCUMENT<br>TYPES(O) | f PERCENTAGE |
|-----------------------------------|----------|---------|-------------|-------------------------------|--------------|
| NUMBER IN<br>JCR YEAR<br>2020 (A) | 13       | 0       | 13          | n/a                           | 100%         |
| NUMBER OF<br>REFERENCES<br>(B)    | 322      | 0       | 322         | n/a                           | 100%         |
| RATIO (B/A)                       | 24.8     | n/a     | 24.8        | n/a                           |              |